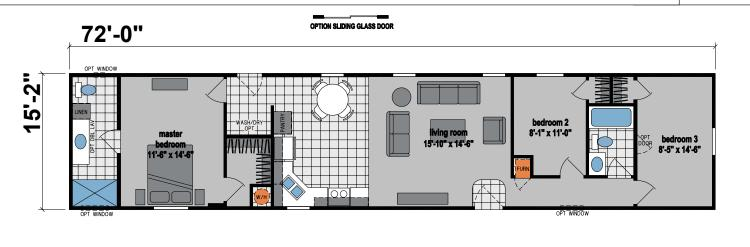
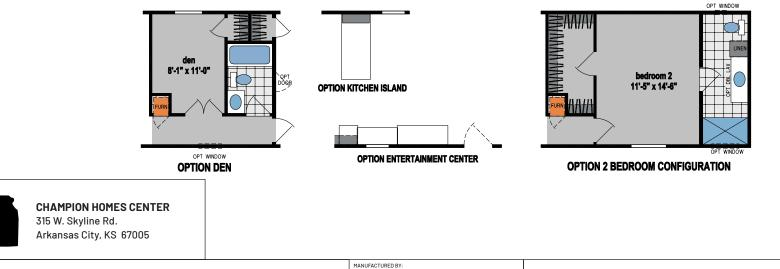
Langley

Prairie Dune Series

1,092 SQ. FT. (Approximate) 3 Bedroom, 2 Bath






SKYLINE

FactoryHomes.com | 1-800-965-0347

IMPORTANT: Champion Homes reserves the right to modify, cancel or substitute products or features of this event at any time without prior notice or obligation. Pictures and other promotional materials are representative and may depict or contain floor plans, square footages, elevations, options, upgrades, extra design features, decorations, floor coverings, specialty light fixtures, custom paint and wall coverings, window treatments, landscaping, sound and alarm systems, furnishings, appliances, and other designer/decorator features and amenities that are not included as part of the home and/or may not be available at all locations. Home, pricing and community information is subject to change, and homes to prior sale, at any time without notice or obligation. ©2023 Champion Homes. All rights reserved.



CHAMPION[®] Homes center

Last Updated: 8-16-23